Role-Based Authorization Constraints Specification

GAIL-JOON AHN University of North Carolina at Charlotte and RAVI SANDHU George Mason University

Constraints are an important aspect of role-based access control (RBAC) and are often regarded as one of the principal motivations behind RBAC. Although the importance of constraints in RBAC has been recognized for a long time, they have not received much attention. In this article, we introduce an intuitive formal language for specifying role-based authorization constraints named *RCL 2000* including its basic elements, syntax, and semantics. We give soundness and completeness proofs for *RCL 2000* relative to a restricted form of first-order predicate logic. Also, we show how previously identified role-based authorization constraints such as separation of duty (SOD) can be expressed in our language. Moreover, we show there are other significant SOD properties that have not been previously identified in the literature. Our work shows that there are many alternate formulations of even the simplest SOD properties, with varying degree of flexibility and assurance. Our language provides us a rigorous foundation for systematic study of role-based authorization constraints.

Categories and Subject Descriptors: D.3.2 [**Programming Languages**]: Language Classifications—*Constraint and logic languages*; H.2.7 [**Database Management**]: Database Administration—*Security, integrity, and protection*

General Terms: Languages, Security

Additional Key Words and Phrases: Access control models, authorization constraints, constraints specification, role-based access control

© 2001 ACM 1094-9224/00/1100-0207 \$5.00

This work is partially supported by the National Science Foundation and the National Security Agency.

Authors' addresses: G.-J. Ahn, College of Information Technology, University of North Carolina at Charlotte, 9201 University City Blvd., Charlotte, NC 28223-0001; email: gahn@uncc.edu; http://www.coit.uncc.edu/~gahn; R. Sandhu, Information and Software Engineering Department, George Mason University, Mail Stop 4A4, Fairfax, VA 22030; email: sandhu@gmu.edu; http://www.list.gmu.edu.

Permission to make digital/hard copy of part or all of this work for personal or classroom use is granted without fee provided that the copies are not made or distributed for profit or commercial advantage, the copyright notice, the title of the publication, and its date appear, and notice is given that copying is by permission of the ACM, Inc. To copy otherwise, to republish, to post on servers, or to redistribute to lists, requires prior specific permission and/or a fee.

1. INTRODUCTION

Role-based access control (RBAC) has emerged as a widely accepted alternative to classical discretionary and mandatory access controls [Sandhu et al. 1996]. Several models of RBAC have been published and several commercial implementations are available. RBAC regulates the access of users to information and system resources on the basis of activities that users need to execute in the system, and requires the identification of roles in the system. A role can be defined as a set of actions and responsibilities associated with a particular working activity. Then, instead of specifying all the accesses each individual user is allowed, access authorizations on objects are specified for roles. Since roles in an organization are relatively persistent with respect to user turnover and task reassignment. RBAC provides a powerful mechanism for reducing the complexity, cost, and potential for error in assigning permissions to users within the organization. Because roles within an organization typically have overlapping permissions, RBAC models include features to establish role hierarchies, where a given role can include all of the permissions of another role. Another fundamental aspect of RBAC is authorization constraints (also simply called constraints). Although the importance of constraints in RBAC has been recognized for a long time, they have not received much attention in the research literature, while role hierarchies have been practiced and discussed at considerable length.

In this article, our focus is on constraint specifications, that is, on how constraints can be expressed, whether in natural languages, such as English, or in more formal languages. Natural language specification has the advantage of ease of comprehension by human beings, but may be prone to ambiguities, and the specifications do not lend themselves to the analysis of properties of the set of constraints. For example, one may want to check if there are conflicting constraints in the set of access constraints for an organization. We opted for a formal language approach to specify constraints. The advantages of such an approach include a formal way of reasoning about constraints, a framework for identifying new types of constraints, a classification scheme for types of constraints (e.g., prohibition constraints and obligation constraints), and a basis for supporting optimization and specification techniques on sets of constraints.

To specify these constraints we introduce the specification language RCL 2000 (for Role-Based Constraints Language 2000, pronounced *Rickle* 2000) which is the specification language for role-based authorization constraints. In this article, we describe its basic elements, syntax, and the formal foundation of *RCL* 2000 including rigorous soundness and completeness proofs. *RCL* 2000 is a substantial generalization of *RSL99* [Ahn and Sandhu 1999], which is the earlier version of *RCL* 2000. It encompasses obligation constraints in addition to the usual separation of duty and prohibition constraints.¹

 $^{^{1}}A$ common example of prohibition constraints is separation of duty. We can consider the following statement as an example of this type of constraint: If a user is assigned to

ACM Transactions on Information and System Security, Vol. 3, No. 4, November 2000.

Who would be the user of *RCL 2000*? The first reaction might be to say the security officer or the security administrator. However, we feel there is room for a security policy designer distinct from security administrator. The policy designer has to understand organizational objectives and articulate major policy decisions to support these objectives. The security officer or security administrator is more concerned with day-to-day operations. Policy in the large is specified by the security policy designer and the actions of the security administrator should be subject to this policy. Thus policy in the large might stipulate the meaning of conflicting roles and what roles are in conflict. For example, the meaning of conflicting roles for a given organization might be that no users other than senior executives can belong to two conflicting roles. For another organization the meaning might be that no one, however senior, may belong to two conflicting roles. In another context we may want both these interpretations to coexist. So we have a notion of weak conflict (former case) and strong conflict (latter case), applied to different role sets. RCL 2000 is also useful for security researchers to think and reason about role-based authorization constraints.

The rest of this article is organized as follows. In Section 2, we describe the formal language RCL 2000 including basic elements and syntax. In Section 3, we describe its formal semantics including soundness and completeness proofs. Section 4 shows the expressive power of RCL 2000. Section 5 concludes the article.

2. ROLE-BASED CONSTRAINTS LANGUAGE (RCL 2000)

 $RCL \ 2000$ is defined in context of RBAC96 which is a well-known family of models for RBAC [Sandhu et al. 1996]. This model has become a widely cited authoritative reference and is the basis of a standard currently under development by the National Institute of Standards and Technology [Sandhu et al. 2000]. Here we use a slightly augmented form of RBAC96 illustrated in Figure 1. We decompose permissions into operations and objects to enable formulation of certain forms of constraints. Also in Figure 1 we drop the administrative roles of RBAC96 since they are not germane to $RCL \ 2000$.

Intuitively, a user is a human being or an autonomous agent, a role is a job function or title within an organization with some associated semantics regarding the authority and responsibility conferred on a member of the role, and a permission is an approval of a particular mode of access (operation) to one or more objects in the system. Roles are organized in a partial order or hierarchy, so that a senior role inherits permissions from

purchasing manager, he cannot be assigned to accounts payable manager and vice versa. This statement requires that the same individual cannot be assigned to both roles which are declared mutually exclusive. We identify another class of constraints called obligation constraints. In Sandhu [1996], there is a constraint that requires that certain roles should be simultaneously active in the same session. There is another constraint that requires a user to have certain combinations of roles in user-role assignment. We classify such constraints as obligation constraints.

junior roles, but not vice versa. A user can be a member of many roles and a role can have many users. Similarly, a role can have many permissions and the same permission can be assigned to many roles. Each session relates one user to possibly many roles. Intuitively, a user establishes a session (e.g., by signing on to the system) during which the user activates some subset of roles of which he or she is a member. The permissions available to the users are the union of permissions from all roles activated in that session. Each session is associated with a single user. This association remains constant for the life of a session. A user may have multiple sessions open at the same time, each in a different window on the workstation screen, for instance. Each session may have a different combination of active roles. The concept of a session equates with the traditional notion of a subject in access control. A subject is a unit of access control, and a user may have multiple subjects (or sessions) with different permissions (or roles) active at the same time. RBAC96 does not define constraints formally.

Constraints are an important aspect of role-based access control and are a powerful mechanism for laying out higher-level organizational policy. The constructions of Sandhu [1996] and Sandhu and Munawer [1998] clearly demonstrate the strong connection between constraints and policy in RBAC systems. The importance of flexible constraints to support emerging applications has been recently discussed by Jaeger [1999]. Consequently, the specification of constraints needs to be considered. To date, this topic has not received much formal attention in the context of role-based access control. A notable exception is the work of Giuri and Iglio [1996] who defined a formal model for constraints on role-activation. RCL 2000 considers all aspects of role-based constraints, not just those applying to role activation. Another notable exception is the work of Gligor et al. [1998] who formalize separation of duty constraints enumerated informally by Simon and Zurko [1997]. RCL 2000 goes beyond separation of duty to include obligation constraints [Ahn 2000] such as those used in the constructions of Sandhu [1996] and Osborn et al. [2000] for simulating mandatory and discretionary access controls in RBAC.²

One of our central claims is that it is futile to try to enumerate all interesting and practically useful constraints because there are too many possibilities and variations. Instead, we should pursue an intuitively simple yet rigorous language for specifying constraints such as RCL 2000. The expressive power of RCL 2000 is demonstrated in Section 4, where it is shown that many constraints previously identified in the RBAC literature and many new ones can be conveniently formulated in RCL 2000.

²Intuitively, *prohibition constraints* are constraints that forbid the RBAC component from doing (or being) something which it is not allowed to do (or be). Most of SOD constraints are included in this class. *Obligation constraints* are constraints that force the RBAC component to do (or be) something.

ACM Transactions on Information and System Security, Vol. 3, No. 4, November 2000.

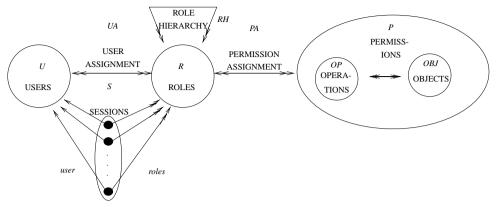


Fig. 1. Basic elements and system functions: from RBAC96 model.

2.1 Basic Components

The basic elements and system functions on which *RCL 2000* is based are defined in Figure 2. Figure 1 shows the RBAC96 model which is the context for these definitions. *RCL 2000* has six entity sets called users (U), roles (R), objects (OBJ), operations (OP), permissions (P), and sessions (S). These are interpreted as in RBAC96 as discussed above. OBJ and OP are not in RBAC96. OBJ is the passive entities that contain or receive information. OP is an executable image of a program, which upon execution causes information flow between objects. P is an approval of a particular mode of operation to one or more objects in the system.

The function user gives us the user associated with a session and roles gives us the roles activated in a session. Neither function changes during the life of a session. This is a slight simplification from RBAC96, which does allow roles in a session to change. *RCL 2000* thus builds in the constraint that roles in a session cannot change.

Hierarchies are a natural means for structuring roles to reflect an organization's lines of authority and responsibility (see Figure 3). By convention, senior roles are shown toward the top of this diagram and junior roles toward the bottom. Mathematically, these hierarchies are partial orders. A partial order is a reflexive, transitive, and antisymmetric relation, so that if x > y then role x inherits the permissions of role y, but not vice versa. In Figure 3, the juniormost role is that of Employee. The Engineering Department role is senior to Employee and thereby inherits all permissions from Employee. The Engineering Department role can have permissions in addition to those it inherited. Permission inheritance is transitive, for example, the Engineer1 role inherits permissions from both the Engineering Department and Employee roles. Engineer1 and Engineer2 both inherit permissions from the Engineering Department role, but each will have different permissions directly assigned to it.

The user assignment relation UA is a many-to-many relation between users and roles. Similarly the permission-assignment relation PA is a many-to-many relation between permissions and roles. Users are authorized

- $--\mathbf{U} = \text{a set of users, } \{u_1, ..., u_n\}.$
- $-\mathbf{R}= a \text{ set of roles, } \{r_1, ..., r_m\}.$
- $-\mathbf{OP} = a \text{ set of operations}, \{op_1, ..., op_o\}.$
- $-\mathbf{OBJ} = a \text{ set of objects, } \{obj_1, ..., obj_r\}.$
- $-P = OP \times OBJ$, a set of permissions, $\{p_1, ..., p_q\}$.
- $-\mathbf{S} = \text{a set of sessions, } \{s_1, ..., s_r\}.$
- $-RH \subseteq R \times R$ is a partial order on R called the role hierarchy or role dominance relation, written as \preceq .
- $-UA \subseteq U \times R$, a many-to-many user-to-role assignment relation.
- $-PA \subseteq P \times R = OP \times OBJ \times R$, a many-to-many permission-to-role assignment relation.
- -user : $S \rightarrow U$, a function mapping each session s_i to the single user.
- user : $\mathbb{R} \to 2^{\mathbb{U}}$, a function mapping each role r_i to a set of users.
- —roles : $U \cup P \cup S \rightarrow 2^{R}$, a function mapping the set U, P, and S to a set of roles R.
 - $roles^* : U \cup P \cup S \rightarrow 2^R$, extends roles in presence of role hierarchy.
 - $\operatorname{roles}(u_i) = \{ r \in \mathbb{R} \mid (u_i, r) \in \mathbb{U}\mathbb{A} \}$ $\operatorname{roles}^*(u_i) = \{ r \in \mathbb{R} \mid (\exists r' \succeq r)[(u_i, r') \in \mathbb{U}\mathbb{A}] \}$
 - $\texttt{roles}(p_i) = \{r \in \texttt{R} \mid (p_i, r) \in \texttt{PA}\}$
 - $\texttt{roles}^*(p_i) = \{r \in \mathtt{R} \mid (\exists r^{'} \preceq r)[(p_i, r^{'}) \in \mathtt{PA}]\}$
 - $\texttt{roles}(s_i) \subseteq \{r \in \texttt{R} \mid (\texttt{sessions} \ (s_i), r) \in \texttt{UA}\}$
 - $\texttt{roles}^*(s_i) = \{r \in \texttt{R} \mid (\exists r' \succeq r)[r' \in \texttt{roles}(s_i)]\}$
- —sessions : $U \to 2^{s}$, a function mapping each user u_i to a set of sessions.
- —permissions : $\mathbb{R} \to 2^{\mathbb{P}}$, a function mapping each role r_i to a set of permissions.
 - permissions^{*} : $\mathbb{R} \to 2^{\mathbb{P}}$, extends permissions in presence of role hierarchy.
 - $permissions(r_i) = \{p \in P \mid (p, r_i) \in PA\}$
 - $permissions^*(r_i) = \{ p \in P \mid (\exists r \leq r_i) [(p, r_i) \in PA] \}$
- —operations : $\mathbb{R} \times \mathbb{O}BJ \to 2^{\mathbb{O}P}$, a function mapping each role r_i and object obj_i to a set of operations.
 - $operations(r_i, obj_i) = \{op \in OP \mid (op, obj_i, r_i) \in PA\}$
- —object : $P \rightarrow 2^{OBJ}$, a function mapping each permission p_i to a set of objects.

Fig. 2. Basic elements and system functions: from the RBAC96 model.

to use the permissions of roles to which they are assigned. This is the essence of RBAC.

The remaining functions defined in Figure 2 are built from the sets, relations, and functions discussed above. In particular, note that the roles and user functions can have different types of arguments so we are overloading these symbols. Also the definition of roles^{*} is carefully formulated to reflect the role inheritance with respect to users and sessions going downward and with respect to permissions going upward. In other words, a permission in a junior role is available to senior roles, and activation of a senior role makes available permissions of junior roles. This is a well-accepted concept in the RBAC literature and is a feature of RBAC96. Using a single symbol roles^{*} simplifies our notation as long as we keep this duality of inheritance in mind.

ACM Transactions on Information and System Security, Vol. 3, No. 4, November 2000.

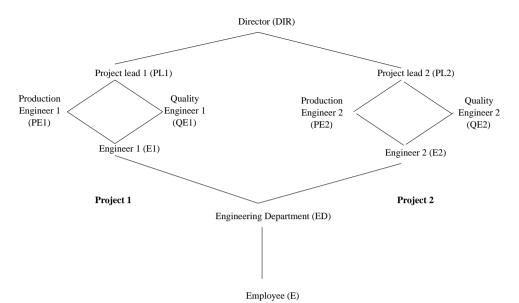


Fig. 3. Example of role hierarchies.

-CR = a collection of conflicting role sets, $\{cr_1, ..., cr_s\}$, where $cr_i = \{r_i, ..., r_t\} \subseteq \mathbb{R}$

-CP = a collection of conflicting permission sets, $\{cp_1, ..., cp_u\}$, where $cp_i = \{p_i, ..., p_v\} \subseteq P$

- -CU = a collection of conflicting user sets, $\{cu_1, ..., cu_w\}$, where $cu_i = \{u_i, ..., u_x\} \subseteq U$
- -oneelement(X) = x_i , where $x_i \in X$

 $-allother(X) = X - {OE(X)}$

Fig. 4. Basic elements and nondeterministic functions: beyond the RBAC96 model.

Additional elements and system functions used in *RCL 2000* are defined in Figure 4. The precise meaning of conflicting roles, permissions, and users will be specified as per organizational policy in *RCL 2000*. For mutually disjoint organizational roles such as those of purchasing manager and accounts payable manager, the same individual is generally not permitted to belong to both roles. We defined these mutually disjoint roles as conflicting roles. We assume that there is a collection CR of sets of roles that have been defined as conflicting.

The concept of conflicting permissions defines conflict in terms of permissions rather than roles. Thus the permission to issue purchase orders and the permission to issue payments are conflicting, irrespective of the roles to which they are assigned. We denote sets of conflicting permissions as CP. As we show, defining conflict in terms of permissions offers greater assurance than defining it in terms of roles. Conflict defined in terms of roles allows conflicting permissions to be assigned to the same role by error (or malice). Conflict defined in terms of permissions eliminates this possibility. In the real world, conflicting users also should be considered. For example, for the process of preparing and approving purchase orders, it might be company policy that members of the same family should not prepare the purchase order, and also be a user who approves that order.

RCL 2000 has two nondeterministic functions, oneelement and allother. The oneelement(X) function allows us to get one element x_i from set X. We usually write oneelement as OE. Multiple occurrences of OE(X) in a single *RCL 2000* statement all select the same element x_i from X. With allother(X) we can get a set by taking out one element. We usually write allother as AO. These two nondeterministic functions are related by context, because for any set S, $\{OE(S)\} \cup AO(S) = S$, and at the same time, neither is a deterministic function.

In order to illustrate how to use these two functions to specify role-based constraints, we take the requirement of the static separation of duty (SOD) property which is the simplest variation of SOD. For simplicity assume there is no role hierarchy (otherwise replace roles by roles^{*}).

Requirement: *No user can be assigned to two conflicting roles.* In other words, conflicting roles cannot have common users. We can express this requirement as below.

Expression: $|roles(OE(U)) \cap OE(CR)| \le 1$

OE(CR) means a conflicting role set and the function roles(OE(U)) returns all roles that are assigned to a single user OE(U). Therefore this statement ensures that a single user cannot have more than one conflicting role from the specific role set OE(CR). We can interpret the above expression as saying that if a user has been assigned to one conflicting role, that user cannot be assigned to any other conflicting role. We can also specify this property in many different ways using *RCL 2000*, such as $OE(OE(CR)) \in roles(OE(U)) \Rightarrow AO(OE(CR)) \cap roles(OE(U)) = \phi$ or $user(OE(OE(CR))) \cap user(AO(OE(CR))) = \phi$.

The expression $|roles(OE(sessions(OE(U)))) \cap OE(CR)| \le 1$ specifies dynamic separation of duties (DSOD) applied to active roles in a single session as opposed to static separation applied to user-role assignment. Dynamic separation applied to all sessions of a user is expressed by $|roles(sessions(OE(U))) \cap OE(CR)| \le 1$.

A permission-centric formulation of separation of duty is specified as $roles(OE(OE(CP))) \cap roles(AO(OE(CP))) = \phi$. The expression roles(OE(OE(CP))) means all roles that have a conflicting permission from, say cp_i , and roles(AO(OE(CP))) stands for all roles that have other conflicting permissions from the same conflicting permission set cp_i . This formulation leaves open the particular roles to which conflicting permissions are assigned but requires that they be distinct. This is just a sampling of the expressive power of *RCL 2000* discussed in Section 4.

RCL 2000 system functions do not include a time or state variable in their structure. So we assume that each function considers the current time or state. For example, the sessions function maps a user u_i to a set of current sessions that are established by user u_i . Elimination of time or state from the language simplifies its formal semantics. *RCL 2000* thereby cannot express history or time-based constraints. It will need to be extended to incorporate time or state for this purpose.

As a general notational device we have the following convention.

—For any set valued function *f* defined on set X,

We understand $f(X) = f(x_1) \cup f(x_2) \cup \cdots \cup f(x_n)$, where $X = \{x_1, x_2, x_3, \ldots, x_n\}$.

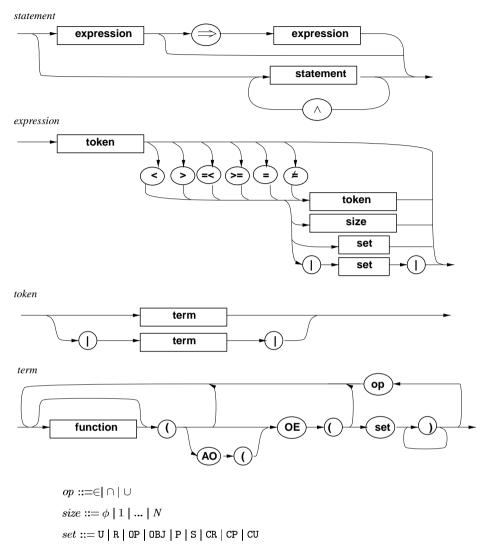
For example, suppose we want to get all users who are assigned to a set of roles $R = \{Employee, Engineer1, Engineer2\}$. We can express this using the function user(R) as equivalent to $user(Employee) \cup user(Engineer1) \cup user(Engineer2)$.

2.2 Syntax of RCL 2000

The syntax of RCL 2000 is defined by the syntax diagram and grammar given in Figure 5. The rules take the form of flow diagrams. The possible paths represent the possible sequence of symbols. Starting at the beginning of a diagram, a path is followed either by transferring to another diagram if a rectangle is reached or by reading a basic symbol contained in a circle. Backus Normal Form (BNF) is also used to describe the grammar of RCL 2000 as shown in the bottom of Figure 5. The symbols of this form are "::=" meaning "is defined as" and "|" meaning "or." Figure 5 shows that RCL 2000 statements consist of an expression possibly followed by implication (\Rightarrow) and another expression. Also *RCL 2000* statements can be recursively combined with a logical AND operator (\wedge). Each expression consists of a token followed by a comparison operator and token, size, set, or set with cardinality. Also a token itself can be an expression. Each token can be just a term or a term with cardinality. Each term consists of functions and sets including set operators. The sets and system functions described earlier in Section 2.1 are allowed in this syntax. Also, we denote oneelement and allother as OE and AO, respectively.

3. FORMAL SEMANTICS OF RCL 2000

In this section, we discuss the formal semantics for *RCL 2000*. We do so by identifying a restricted form of first-order predicate logic called RFOPL which is exactly equivalent to *RCL 2000*. Any property written in *RCL 2000*, called a *RCL 2000* expression, can be translated to an equivalent expression in RFOPL and vice versa. The syntax of RFOPL is described later in this section. The translation algorithm, namely, Reduction, converts a *RCL 2000* expression to an equivalent RFOPL expression. This algorithm is outlined in Figure 6. The Reduction algorithm eliminates AO function(s) from a *RCL 2000* expression in the first step. Then we translate OE terms iteratively introducing universal quantifiers from left to right. If we have nested OE functions in the *RCL 2000* expression, translation will start from the innermost OE terms. This algorithm translates the *RCL 2000* expression to an RFOPL expression in time O(n), supposing that the number of OE terms is n.



 $function ::= \texttt{user} \mid \texttt{roles} \mid \texttt{roles}^* \mid \texttt{sessions} \mid \texttt{permissions} \mid \texttt{permissions}^* \mid$

operations | object | OE | AO

Fig. 5. Syntax of language.

For example, the following expression can be converted to an RFOPL expression according to the sequences below.

 $\begin{aligned} Example \ 1. \quad & OE(OE(CR)) \in roles(OE(U)) \Rightarrow AO(OE(CR)) \cap roles(OE(U)) = \phi \\ & (1) \ OE(OE(CR)) \in roles(OE(U)) \Rightarrow (OE(CR) - \{OE(OE(CR))\}) \cap roles(OE(U)) = \phi \\ & (2) \ \forall cr \in CR: \ OE(cr) \in roles(OE(U)) \Rightarrow (cr - \{OE(cr)\}) \cap roles(OE(U)) = \phi \\ & (3) \ \forall cr \in CR, \ \forall r \in cr: r \in roles(OE(U)) \Rightarrow (cr - \{r\}) \cap roles(OE(U)) = \phi \\ & (4) \ \forall cr \in CR, \ \forall r \in cr, \ \forall u \in U: r \in roles(u) \Rightarrow (cr - \{r\}) \cap roles(u) = \phi \end{aligned}$

```
Reduction Algorithm
Input: RCL 2000 expression; Output: RFOPL expression
Let Simple-OE term be either OE(set), or OE(function(element)), where
set is an element of {U, R, OP, OBJ, P, S, CR, CU, CP, cr, cu, cp} and
function is an element of {user, roles, roles*, sessions, permissions, permissions*,
operations, object}
1. AO elimination
          replace all occurrences of AO(expr) with (expr - {OE(expr)});
2. OE elimination
   While There exists Simple-OE term in RCL 2000 expression
        choose Simple-OE term;
        call reduction procedure;
   End
   Procedure reduction
        case (i) Simple-OE term is OE(set)
         create new variable x;
         put \forall x \in set to right of existing quantifier(s);
         replace all occurrences of OE(set) by x;
       case (ii) Simple-OE term is OE(function(element))
         create new variable x;
         put \forall x \in \text{function}(element) to right of existing quantifier(s):
         replace all occurrences of OE(function(element)) by x;
   End
                                      Fig. 6. Reduction.
```

Construction Algorithm

Input: RFOPL expression; Output: RCL 2000 expression

1. Construction *RCL 2000* expression from RFOPL expression **While** There exists a quantifier in RFOPL expression choose the rightmost quantifier $\forall x \in X$; pick values x and X from the chosen quantifier; replace all occurrences of x by OE(X);

 \mathbf{End}

 Replacement of AO if there is (*expr* - {OE(*expr*)}) in RFOPL expression replace it with AO(*expr*);

Fig. 7. Construction.

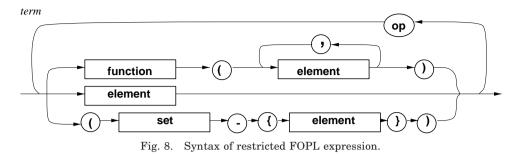
Example 2. $|roles(OE(U)) \cap OE(CR)| \leq 1$

(1) $\forall u \in U$: $|roles(u) \cap OE(CR)| \leq 1$

(2) $\forall u \in U, \forall cr \in \mathbb{CR} : |roles(u) \cap cr| \leq 1$

The resulting RFOPL expression will have the following general structure.

- (1) The RFOPL expression has a (possibly empty) sequence of universal quantifiers as a left prefix, and these are the only quantifiers it can have. We call this sequence the *quantifier part*.
- (2) The quantifier part will be followed by a predicate separated by a colon(:) (i.e., *universal quantifier part* : *predicate*).



- (3) The predicate has no free variables or constant symbols. All variables are declared in the quantifier part (e.g., $\forall r \in \mathbb{R}, \forall u \in U : r \in \text{roles}(u)$).
- (4) The order of quantifiers is determined by the sequence of OE elimination. In some cases this order is important so as to reflect the nesting of OE terms in the *RCL 2000* expression. For example, in $\forall cr \in CR, \forall r \in cr, \forall u \in U : predicate$; the set cr, which is used in the second quantifier, must be declared in a previous quantifier as an element, such as cr in the first quantifier.
- (5) *Predicate* follows most rules in the syntax of *RCL 2000* except the *term* syntax in Figure 5. Figure 8 shows the syntax that *predicate* should follow to express *term*.

Because the reduction algorithm has a nondeterministic choice for reduction of the OE term, we may have several RFOPL expressions that are translated from a $RCL \ 2000$ expression. As we show in Lemma 4, these expressions are logically equivalent, so it does not matter semantically which one is obtained.

Next, we discuss the algorithm Construction that constructs a *RCL 2000* expression from an RFOPL expression. The algorithm is described in Figure 7. This algorithm repeatedly chooses the rightmost quantifier in an RFOPL expression and constructs the corresponding OE term by eliminating the variable of that quantifier. After all quantifiers are eliminated, the algorithm constructs AO terms according to the formal definition of an AO function. The running time of the algorithm obviously depends on the number of quantifiers in the RFOPL expression.

For example, the following RFOPL expression can be converted to a *RCL* 2000 expression according to the sequence described below.

 $\begin{array}{l} \text{RFOPL expression:} \\ \forall cr \in \text{CR}, \forall r \in cr, \forall u \in \text{U}: r \in \text{roles}(u) \Rightarrow (cr - \{r\}) \cap \text{roles}(u) = \phi. \\ \text{RCL 2000 expression:} \end{array}$ $(1) \forall cr \in \text{CR}, \forall r \in cr: r \in \text{roles}(\text{OE}(\text{U})) \Rightarrow (cr - \{r\}) \cap \text{roles}(\text{OE}(\text{U})) = \phi. \\ (2) \forall cr \in \text{CR}: \text{OE}(cr) \in \text{roles}(\text{OE}(\text{U})) \Rightarrow (cr - \{\text{OE}(cr)\}) \cap \text{roles}(\text{OE}(\text{U})) = \phi. \\ (3) \text{OE}(\text{OE}(\text{CR})) \in \text{roles}(\text{OE}(\text{U})) \Rightarrow (\text{OE}(\text{CR}) - \{\text{OE}(\text{OE}(\text{CR}))\}) \cap \text{roles}(\text{OE}(\text{U})) = \phi. \end{array}$

 $(4) \ \mathsf{OE}(\mathsf{OE}(\mathsf{CR})) \in \mathsf{roles}(\mathsf{OE}(\mathsf{U})) \Rightarrow \mathsf{AO}(\mathsf{OE}(\mathsf{CR})) \ \cap \ \mathsf{roles}(\mathsf{OE}(\mathsf{U})) = \phi.$

Unlike the Reduction algorithm we can observe the following lemma, where C(expr) denotes the *RCL 2000* expression constructed by the Construction algorithm.

LEMMA 1. Given RFOPL expression β , $C(\beta)$ always gives us the same RCL 2000 expression α .

PROOF. The Construction algorithm always chooses the rightmost quantifiers to construct a *RCL 2000* expression from an RFOPL expression. This procedure is deterministic. Therefore, given RFOPL expression β , we will always get the same *RCL 2000* expression α . \Box

We introduced two algorithms, namely, Reduction and Construction, that can reduce and construct a RCL 2000 expression. Next we show the soundness and completeness of this relationship between RCL 2000 and RFOPL expressions.

3.1 Soundness Theorem

Let us define the expressions generated during reduction and construction as intermediate expressions. These expressions have a mixed form of RCL 2000 and RFOPL expressions; that is, they contain quantifiers as well as OE terms. Note that RCL 2000 and RFOPL expressions are also intermediate expressions.

In order to show the soundness of RCL 2000, we introduce the following lemma.

LEMMA 2. If the intermediate expression γ is derived from RCL 2000 expression α by the Reduction algorithm in k iterations, then the Construction algorithm applied to γ will terminate in exactly k iterations.

PROOF. It is obvious that γ has k quantifiers because the Reduction algorithm generates exactly one quantifier for each iteration. Now the Construction algorithm eliminates exactly one quantifier per iteration, and will therefore terminate in k iterations. \Box

This leads to the following theorem, where $\Re(expr)$ denotes the RFOPL expression translated by the Reduction algorithm. We define all occurrences of same OE term in an intermediate expression as a distinct OE term.

THEOREM 1. Given RCL 2000 expression α , α can be translated into RFOPL expression β . Also α can be reconstructed from β . That is, $C(\mathcal{R}(\alpha)) = \alpha$.

PROOF. Let us define \mathbb{C}^n as *n* iterations of the Construction algorithm, and \mathbb{R}^n as *n* iterations of Reduction algorithm. We prove the stronger result that \mathbb{C}^n $(\mathbb{R}^n(\alpha)) = \alpha$ by induction on the number of iterations in reduction \mathbb{R} (or, \mathbb{C} under the result of Lemma 2).

Basis: If the number of iterations n is 0, the theorem follows trivially. *Inductive Hypothesis*: We assume that if n = k, this theorem is true.

Inductive Step: Consider the intermediate expression γ translated by the Reduction algorithm in k + 1 iterations. Let γ' be the intermediate expression translated by the Reduction algorithm in the *k*th iteration. γ differs from γ' in having an additional rightmost quantifier and one less distinct OE term. Applying the Construction algorithm to γ eliminates this rightmost quantifier and brings back the same OE term in all its occurrences. Thus, the Construction algorithm applied to γ gives us γ' . From this intermediate expression γ' , we can construct α due to the inductive hypothesis. This completes the inductive proof. \Box

3.2 Completeness Theorem

In order to show the completeness of *RCL 2000* relative to RFOPL, we introduce the following lemma analogous to Lemma 2.

LEMMA 3. If the intermediate expression γ is derived from the RFOPL expression β by the Construction algorithm in k iterations, then the Reduction algorithm applied to γ will terminate in exactly k iterations.

PROOF. It is obvious that γ has k distinct OE terms because the Construction algorithm generates exactly one distinct OE term for each iteration. Now the Reduction algorithm eliminates exactly one distinct OE term per iteration, and will therefore terminate in k iterations. \Box

Next we prove our earlier claim that even though the Reduction algorithm is nondeterministic, all RFOPL expressions translated from the same $RCL \ 2000$ expression will be logically equivalent. More precisely, we prove the following result.

LEMMA 4. Let γ be an intermediate expression. If $\Re(\gamma)$ gives us β_1 and β_2 , $\beta_1 \neq \beta_2$ then $\beta_1 \equiv \beta_2$.

PROOF. The proof is by induction on the number n of OE terms in γ . *Basis*: If n is 0 the lemma follows trivially.

Inductive Hypothesis: We assume that if n = k, this lemma is true.

Inductive Step: Let n = k + 1. By definition, \mathcal{R} reduces a simple OE term. Clearly the choice of variable symbol used for this term is not significant. The choice of term does not matter as long as it is a simple term. Thus, all choices for reducing a simple OE term are equivalent. The lemma follows by the induction hypothesis. \Box

The final step to our desired completeness result is obtained below.

LEMMA 5. There exists an execution of \Re such that $\Re(\Im(\beta)) = \beta$

PROOF. We prove the stronger result that there is an execution of \mathcal{R} such that $\mathcal{R}^n(\mathcal{C}^n(\beta)) = \beta$ by induction on the number of iterations in construction \mathcal{C} (or, \mathcal{R} under the result of Lemma 3).

Basis: If the number of iterations n is 0, the theorem follows trivially. Inductive Hypothesis: We assume that if n = k, this theorem is true.

Inductive Step: Consider the intermediate expression γ constructed by the Construction algorithm in k + 1 iterations. Let γ' be the intermediate expression after the *k*th iteration. γ differs from γ' in having one less quantifier and one more distinct OE term. Applying one iteration of the Reduction algorithm to γ , we can choose to eliminate this particular OE term and introduce the same variable in the new rightmost quantifier. This gives us γ' . By inductive hypothesis from γ' , there is an execution of *k* that will give us β . \Box

Putting these facts together, we obtain the theorem that shows the completeness of *RCL 2000*, relative to RFOPL.

THEOREM 2. Given RFOPL expression β , β can be translated into RCL 2000 expression α . Also any β' retranslated from α is logically equivalent to β . That is, $\Re(\mathfrak{C}(\beta)) \equiv \beta'$.

PROOF. Lemma 1 states that $\mathcal{C}(\beta)$ gives us a unique result. Let us call it α . Lemma 5 states there is an execution of \mathcal{R} that will go back exactly to β from α . Lemma 4 states that all executions of \mathcal{R} for α will give an equivalent RFOPL expression. The theorem follows. \Box

In this section, we have given a formal semantics for $RCL\ 2000$ and have demonstrated its soundness and completeness. Any property written in $RCL\ 2000$ could be translated to an expression written in a restricted form of first-order predicate logic, which we call RFOPL. During the analysis of this translation, we proved two theorems that support the soundness and completeness of the specification language $RCL\ 2000$ and RFOPL, respectively.

4. EXPRESSIVE POWER OF RCL 2000

In this section, we demonstrate the expressive power of RCL 2000 by showing how it can be used to express a variety of separation of duty properties. In Ahn [2000], it is further shown how the construction of Sandhu [1996] and Osborn et al. [2000] to respectively simulate mandatory and discretionary access controls in RBAC can be expressed in RCL 2000. As a security principle, SOD is a fundamental technique for prevention of fraud and errors, known and practiced long before the existence of computers. It is used to formulate multiuser control policies, requiring that two or more different users be responsible for the completion of a transaction or set of related transactions. The purpose of this principle is to minimize fraud by spreading the responsibility and authority for an action or task over multiple users, thereby raising the risk involved in committing a fraudulent act by requiring the involvement of more than one individual. A frequently used example is the process of preparing and approving purchase orders. If a single individual prepares and approves purchase orders, it is easy and tempting to prepare and approve a false order and pocket the money. If different users must prepare and approve orders, then committing fraud requires a conspiracy of at least two, which significantly raises the risk of disclosure and capture.

Although separation of duty is easy to motivate and understand intuitively, so far there is no formal basis for expressing this principle in computer security systems. Several definitions of SOD have been given in the literature. For the purpose of this article, we use the following definition.

Separation of duty reduces the possibility for fraud or significant errors (which can cause damage to an organization) by partitioning of tasks and associated privileges so cooperation of multiple users is required to complete sensitive tasks.

We have the following definition for interpreting SOD in role-based environments.

Role-based separation of duty ensures SOD requirements in rolebased systems by controlling membership in, activation of, and use of roles as well as permission assignment.

There are several papers in the literature over the past decade that deal with separation of duty. During this period various forms of SOD have been identified. Attempts have been made to systematically categorize these definitions. Notably, Simon and Zurko [1997] provide an informal characterization, and Gligor et al. [1998] provide a formalism of this characterization. However, this work has significant limitations. It omits important forms of SOD including session-based dynamic SOD needed for simulating lattice-based access control and Chinese Walls in RBAC [Sandhu 1993; 1996]. It also does not deal with SOD in the presence of role hierarchies. Moreover, as shown, there are additional SOD properties that have not been identified in the previous literature.

Here, we take a different approach to understanding SOD. Rather than simply enumerating different kinds of SOD we show how *RCL 2000* can be used to specify the various separation of duty properties.

4.1 Static SOD

Static SOD (SSOD) is the simplest variation of SOD. In Table I, we show our expression of several forms of SSOD. These include new forms of SSOD that have not previously been identified in the literature. This demonstrates how *RCL 2000* helps us in understanding SOD and discovering new basic forms of it.

Property 1 is the most straightforward property. The SSOD requirement is that no user should be assigned to two roles which are in conflict with each other. In other words, it means that conflicting roles cannot have common users. *RCL 2000* can clearly express this property, which is the classic formulation of SSOD identified by several papers including Gligor et al. [1998], Kuhn [1997], and Sandhu et al. [1996]. It is a role-centric property.

Properties	Expressions
1. SOOD-CR	$ \text{ roles}^*(\text{OE}(\text{U})) \cap \text{OE}(\text{CR}) \leq 1$
2. SOOD-CP	$ \text{ permissions}(\text{roles}^*(\texttt{OE}(\texttt{U}))) \cap \texttt{OE}(\texttt{CP}) \leq 1$
3. Variation of 2	(2) \land permissions [*] (OE(R)) \cap OE(CP) ≤ 1
4. Variation of 1	(1) $\land \mid \text{permissions}^*(\text{OE}(R)) \cap \text{OE}(CP) \mid \leq 1$
	\land permissions(OE(R)) \cap OE(CP) $\neq \phi \Rightarrow$ OE(R) \cap OE(CR) $\neq \phi$
5. SSOD-CU	(1) $\land \mid \texttt{user}(\texttt{OE}(\texttt{CR})) \cap \texttt{OE}(\texttt{CU}) \mid \leq 1$
6. Yet another variation	$(4) \land (5)$

Table I. Static Separation of Duty

Property 2 follows the same intuition as Property 1, but is permissioncentric. Property 2 says that a user can have at most one conflicting permission acquired through roles assigned to the user. Property 2 is a stronger formulation than Property 1, which prevents mistakes in rolepermission assignment. This kind of property has not been previously mentioned in the literature. *RCL 2000* helps us discover such omissions in previous work. In retrospect, Property 2 is an "obvious property" but there is no mention of it in over a decade of SOD literature. Even though Property 2 allows more flexibility in role-permission assignment since the conflicting roles are not predefined, it can also generate roles that cannot be used at all. For example, two conflicting permissions can be assigned to a role. Property 2 simply requires that no user can be assigned to such a role or any role senior to it, which makes that role quite useless. Thus, Property 2 prevents certain kinds of mistakes in role-permissions but tolerates others.

Property 3 eliminates the possibility of useless roles with an extra condition, $|permissions^*(OE(R)) \cap OE(CP)| \leq 1$. This condition ensures that each role can have at most one conflicting permission without consideration of user-role assignment.

With this new condition, we can extend Property 1 in the presence of conflicting permissions as in Property 4. In Property 4, we have an additional condition that conflicting permissions can only be assigned to conflicting roles. In other words, nonconflicting roles cannot have conflicting permissions. The net effect is that a user can have at most one conflicting permission via roles assigned to the user.

Property 4 can be viewed as a reformulation of Property 3 in a rolecentric manner. Property 3 does not stipulate a concept of conflicting roles. However, we can interpret conflicting roles to be those that happen to have conflicting permissions assigned to them. Thus, for every cp_i , we can define $cr_i = \{r \in \mathbb{R} \mid cp_i \cap \text{permissions}(r) \neq \phi\}$. With this interpretation, Properties 3 and 4 are essentially identical. The viewpoint of Property 3 is that conflicting permissions get assigned to distinct roles which thereby become conflicting, and therefore cannot be assigned to the same user. Which roles are deemed conflicting is not determined a priori but is a side-effect of permission-role assignment. The viewpoint of Property 4 is that conflicting roles are designated in advance and conflicting permissions

Properties	Expressions
1. User-based DSOD	$ \text{ roles}^*(\text{sessions}(\text{OE}(\text{U}))) \cap \text{OE}(\text{CR}) \leq 1$
1-1. User-based DSOD with CU	\mid roles $^{*}($ sessions(OE(OE(CU)))) \cap OE(CR) \mid \leq 1
2. Session-based DSOD	$\mid \texttt{roles}^*(\texttt{OE}(\texttt{sessions}(\texttt{OE}(\texttt{U})))) \cap \texttt{OE}(\texttt{CR}) \mid \leq 1$
2-1. Session-based DSOD with CU	$\mid \texttt{roles}^*(\texttt{OE}(\texttt{sessions}(\texttt{OE}(\texttt{OE}(\texttt{CU}))))) \ \cap \ \texttt{OE}(\texttt{CR}) \mid \ \leq \ 1$

Table II. Dynamic Separation of Duty

must be restricted to conflicting roles. These properties have different consequences on how roles get designed and managed but essentially achieve the same objective with respect to separation of conflicting permissions. Both properties achieve this goal with much higher assurance than Property 1. Property 2 achieves this goal with similar high assurance but allows for the possibility of useless roles. Thus, even in the simple situation of static SOD, we have a number of alternative formulations offering different degrees of assurance and flexibility.

Property 5 is a very different property and is also new to the literature. With a notion of conflicting users, we identify new forms of SSOD. Property 5 says that two conflicting users cannot be assigned to roles in the same conflicting role set. This property is useful because it is much easier to commit fraud if two conflicting users can have different conflicting roles in the same conflicting role set. This property prevents this kind of situation in role-based systems. A collection of conflicting users is less trustworthy than a collection of nonconflicting users, and therefore should not be mixed up in the same conflicting role set. This property has not been previously identified in the literature.

We also identify a composite property that includes conflicting users, roles, and permissions. Property 6 combines Properties 4 and 5 so that conflicting users cannot have conflicting roles from the same conflict set while ensuring that conflicting roles have at most one conflicting permission from each conflicting permission set. This property supports SSOD in user-role and role-permission assignment with respect to conflicting users, roles, and permissions.

4.2 Dynamic SOD

In RBAC systems, a dynamic SOD property with respect to the roles activated by the users requires that no user can activate two conflicting roles. In other words, conflicting roles may have common users but users can not simultaneously activate roles that are in conflict with each other. From this requirement, we can express user-based Dynamic SOD as Property 1. We can also identify a session-based DSOD property that can apply to the single session as Property 2. We can also consider these properties with conflicting users such as Properties 1-1 and 2-1. Additional analysis of DSOD properties based on conflicting permissions can also be pursued as was done for SSOD.

5. CONCLUSION

In this article, we have described the specification language RCL 2000. This language is built on RBAC96 components and has two nondeterministic functions OE and AO. We have given a formal syntax and semantics for RCL 2000 and have demonstrated its soundness and completeness. Any property written in RCL 2000 may be translated to an expression written in a restricted form of first order predicate logic, which we call RFOPL. During the analysis of this translation, we proved two theorems that support the soundness and completeness of the specification language RCL 2000 and RFOPL, respectively.

 $RCL \ 2000$ provides us a foundation for studying role-based authorization constraints. It is more natural and intuitive than RFOPL. The OE and AO operators were intuitively motivated by Chen and Sandhu [1995] and formalized in $RCL \ 2000$. They provide a viable alternative to reasoning in terms of long strings of universal quantifiers. Also the same $RCL \ 2000$ expression has multiple but equivalent RFOPL formulations indicating that there is a unifying concept in $RCL \ 2000$.

There is room for much additional work with $RCL \ 2000$ and similar specification languages. The language can be extended by introducing time and state. Analysis of $RCL \ 2000$ specifications and their composition can be studied. The efficient enforcement of these constraints can also be investigated. A user-friendly front-end to the language can be developed so that it can be realistically used by security policy designers.

REFERENCES

- AHN, G.-J. 2000. The RCL 2000 language for specifying role-based authorization constraints. Ph.D. Dissertation. George Mason Univ., Fairfax, VA.
- AHN, G. -J. AND SANDHU, R. 1999. The RSL99 language for role-based separation of duty constraints. In Proceedings of 4th ACM Workshop on Role-Based Access Control (RBAC '99, Fairfax, VA, Oct. 28-29). ACM, New York, NY, 43–54.
- CHEN, F. AND SANDHU, R. S. 1995. Constraints for role-based access control. In Proceedings of the first ACM Workshop on Role-Based Access Control (RBAC '95, Gaithersburg, MD, Nov. 30-Dec. 1), C. E. Youman, R. S. Sandhu, and E. J. Coyne, Eds. ACM Press, New York, NY, 39-46.
- GIURI, L. AND IGLIO, P. 1996. A formal model for role-based access control with constraints. In Proceedings of 9th IEEE Workshop on Computer Security Foundations (Kenmare, Ireland, June). IEEE Press, Piscataway, NJ, 136–145.
- GLIGOR, V. D., GAVRILA, S., AND FERRAIOLO, D. 1998. On the formal definition of separationof-duty policies and their composition. In *Proceedings of the 1998 IEEE Computer Society Symposium on Research in Security and Privacy* (Oakland, CA, May). IEEE Computer Society Press, Los Alamitos, CA, 172–183.
- JAEGER, T. 1999. On the increasing importance of constraints. In Proceedings of 4th ACM Workshop on Role-Based Access Control (RBAC '99, Fairfax, VA, Oct. 28-29). ACM, New York, NY, 33-42.
- KUHN, D. R. 1997. Mutual exclusion of roles as a means of implementing separation of duty in role-based access control systems. In *Proceedings of the Second ACM Workshop on Role-based Access Control* (RBAC '97, Fairfax, VA, Nov. 6–7), C. Youman, E. Coyne, and T. Jaeger, Chairs. ACM Press, New York, NY, 23–30.

- OSBORN, S., SANDHU, R., AND MUNAWER, Q. 2000. Configuring role-based access control to enforce mandatory and discretionary access control policies. *ACM Trans. Inf. Syst. Secur. 3*, 2 (May).
- SANDHU, R. S. 1993. Lattice-based access control models. IEEE Computer 26, 11, 9-19.
- SANDHU, R., FERRAIOLO, D., AND KUHN, R. 2000. The NIST model for role-based access control: Towards a unified standard. In Proceedings of 5th ACM Workshop on Role-Based Access Control (RBAC '00, Berlin, Germany, July 26 - 27). ACM, New York, NY, 47-63.
- SANDHU, R. AND MUNAWER, Q. 1998. How to do discretionary access control using roles. In Proceedings of the Third ACM Workshop on Role-Based Access Control (RBAC '98, Fairfax, VA, Oct. 22-23), C. Youman and T. Jaeger, Chairs. ACM Press, New York, NY, 47-54.
- SANDHU, R. S. 1996. Role hierarchies and constraints for lattice-based access controls. In Proceedings of the Fourth European Symposium on Research in Computer Security (ESO-RICS96, Rome, Italy, Sept. 25-27), E. Bertino, Ed. Springer-Verlag, New York, NY.
- SANDHU, R. S., COYNE, E. J., FEINSTEIN, H. L., AND YOUMAN, C. E. 1996. Role-based access control models. *IEEE Computer* 29, 2 (Feb.), 38-47.
- SIMON, R. AND ZURKO, M. E. 1997. Separation of duty in role based access control environments. In Proceedings of the 10th IEEE Workshop on Computer Security Foundations (Rockport, MA, June 10-12). IEEE Computer Society Press, Los Alamitos, CA, 183-194.

Received: April 2000; revised: August 2000; accepted: October 2000